

Single Market Barriers Tracker

User guide for business organisations

Version 2.0

TABLE OF CONTENTS

1.	Intro	duction2
2.	Onbc	parding and access2
	2.1.	Onboarding / registration request2
	2.2.	Registration3
	2.3.	Login5
	2.4.	User information5
3.	Data	and data submission7
	3.1.	Listing of obstacles7
	3.2.	Reporting new obstacles7
	3.3.	Edit, copy and delete existing obstacles9
4.	Statis	tical Dashboard9
	4.1.	Export data, maximise view, change filters directly in chart and view summary data11
5.	Comr	non issues troubleshooting12
	5.1.	Cannot access SDG on my Browser12
	5.2.	Have not received my invitation12
	5.3.	No access right error12

	5.4.	EU login different from email invitation error1	3
	5.5.	Lost EU Login/ECA password1	3
	5.6.	Cannot access the right user profile due to having two different use profiles in SDG/Single Market Barriers Tracker1	
6.	Conta	act1	3
Ann	ex l	Partner organisations1	4
Ann	ex II	Form for onboarding1	5
Ann	ex III	Data model1	6

1. INTRODUCTION

The Single Market Barriers Tracker is a tool under the Single Digital Gateway (SDG) Regulation (<u>Regulation (EU) 2018/1724</u>) to collect data on Single Market obstacles from citizens and business in an anonymous way. Data is collected in two ways:

- Individual citizens and businesses submit obstacles directly on the <u>feedback on</u> <u>obstacles page</u>;
- (2) Business organisations share data they collect on Single Market obstacles, with the possibility of providing it as aggregate data.

The present guide aims to help business organisations by providing information on the practical steps to be taken to access and use the Single Market Barriers Tracker. The tool not only allows organisations to submit data, but also to manage the reporting process, compare information with their peers, filter and interpret the information and export the results for further processing.

If an organisation is composed of partner organisations, the way in which organisations organise the data submission and access to the information can vary. For such, organisations have an example for guidance in <u>Annex I</u>. Organisations are advised to go through the whole user guide before starting the request for access.

The manual will be updated to take into account the feedback from the users. Should this be the case, the new version will be discernible by the new version number on the first page.

2. ONBOARDING AND ACCESS

2.1. Onboarding / registration request

Access to the system is granted upon request. Interested parties can submit their request to <u>GROW-SINGLE-DIGITAL-GATEWAY@ec.europa.eu</u>. Please use the subject "Request for registration in the Single Market Barriers Tracker as external business organisation".

GROW, as the Single Market Barriers Tracker application manager, will reply with a form for onboarding (see <u>Annex II</u>) to be completed, asking for the name of the organisation, and the name and contact details of the users that need to be given access to system.

Please note that only persons registered as users will have access to the system, not the contact for the organisation. If the contact for the organisation needs access to the system as well, the person also needs to be listed as a user. Multiple users can be registered for the same organisation, however one user can only belong to one organisation.

The email addresses provided in the contact details need to be associated with EU Login accounts. The procedure to create an EU Login account is available in the <u>EU Login User Guide</u> available at the <u>EU Login Help page</u>.

Upon receipt of the filled-in form, the Single Market Barriers Tracker application manager proceeds, together with the IT team, with the registration of the contacts in the system as external organisation users.

2.2. Registration

Following the <u>registration request</u> to access the Single Market Barriers Tracker, the user will receive an invitation by email to register in the Single Digital Gateway (SDG).

Click on the link within the body of the email, or copy and paste the link to a new window in an internet browser.



Login to EU Login. It is recommended to login to EU Login via email and password, instead of the alternative methods, like the electronic ID card. If you register using a different method, you will need to continue using the same login method.

1
_

Enter your information in the SDG signup page, then press "Submit".

ign up to SDG		
REGISTRATION DATA		
EU Login I	n00014a2	
Email	usersdg5@gmail.com	
First name	User	
Last name	\$06	
Phone number		
LOCATION		
Country	II Prance	
COMPETENT AUTHORITY		
Nam	•	
ROLES & PERMISSIONS		
Role	National Coordinator	
		< Canc

Following the submission, there should be a confirmation page. Press "Go to SDG" to complete the registration.



Successfully registered!

Dear User,

Thank you for accepting our invitation to join SDG. You have successfully registered in SDG. You can now start using SDG.

SDG team.



2.3. Login

After having registered, users can go to <u>https://admin.youreurope.europa.eu/home</u> and logging in to EU Login.

EU Login One account, many EU services	0	English (en)
	Single Digital Gateway (SDG) requires you to authenticate Sign in to continue	
	Welcome back Large Commission Bank and different e-mail address Dassond Large variation method Long variation method Dassond Mathematica to EU Login with method Lorge service	
	Easy, fast and secure: download the EU Login app	

User information 2.4.

The user profile is visible on the top right of the screen. It shows the name of the user (blue text) and the user role, defined as "External Organisation User" for business organisations.

	Commission Single	e Digital Gateway		SDG EXT USER
=				
0	Aggregated obstacles reported	s reported		+ Add obstacle
¢				
	Year	Origin country	Obstacle in	Problem type
	Filter by year	Filter by origin country	Filter by obstacle in	Filter by problem type
	Торіс	Company size	Company age	Type of business
	Filter by topic	Filter by company size	Filter by company age	Filter by type of business
	Legal instrument			
	Filter by legal instrument	Clear filters		
	Hide filters			

By clicking on the profile picture, users can find the details of their profile as maintained in the user register. This is also the menu for signing out.

	CCEPTE	ommission	Single D	igital Ga	teway				SDC External Ora	GEXTUS)
=			onigio D	ightar Ou	toway			1	User details			
0	Aggre	gated ob	stacles re	ported				G	Sign out	+ A0	dd obstacle	•
	Show fi	Iters										
	1 items fo	und										
	Year 🖨	Origin country ≎	Obstacle in \$	Problem type ✿	Topic 🖨	Category 🖨	Sub- category \$	Occurence 🖨	Last update date 💂	AC	TIONS	
	2021	Bulgaria Hungary	Belgium	difference in rules (2)	Employment	Terms of employment	Salary and remuneration	2	2023-08-11 16:19:29		0 💼	
					нч	1) H	10 ~					
					versio	on <mark>3.0.0</mark> - 12/07/2	2023					

The user details show the EU login ID and summarise the information provided in the form for onboarding: EU Login ID, contact details, the business organisation represented by the user, their role and the geographical coverage.

	Commission Single Di	gital Gatewa	у		SDG External Orga	EXT USER
=	User	Details				
9	Aggregated obstact Show filters 1 items found Year \Rightarrow Country \Rightarrow Country \Rightarrow 2021 Bulgaria Hungary Bblgaria	EU Login ID Email address Full name Phone number Country Competent authority Role	n0005i1c sdgextuser@gmail.com SDG EXT USER External Organisation User	•	Last update date - 2023-08-11 16:19:29	+ Add obstacle ACTIONS
	_	_	version 3.0.0 - 12/07/2023	Close		

3. DATA AND DATA SUBMISSION

3.1. Listing of obstacles

The <u>obstacles page</u> is the data reporting/input screen.

	CEPTE	NSEan ommission	Single Di	igital Ga	teway				SDC External Org	BEXTUS	
≡											
0	Aggre	gated obs	stacles re	ported						+ A	dd obstacle
	Show fi	Iters									
	1 items fo	und									
	Year 🖨	Origin country ≑	Obstacle in ≑	Problem type ≑	Topic 💠	Category 🖨	Sub- category ≑	Occurence 🜩	Last update date 🖕	AC	CTIONS
	2021	Bulgaria Hungary	Belgium	difference in rules (2)	Employment	Terms of employment	Salary and remuneration	2	2023-08-11 16:19:29	ø	C 💼
					н 4	1 > H	10 🗸				

The <u>obstacles page</u> also provides a listing of the obstacles declared by your organisation. It offers a line-by-line list of the obstacles with the full detail contained in the data intake form. The information can be filtered and/or sorted based on the non-free text data fields and the date of reporting.

3.2. Reporting new obstacles

Within the <u>obstacles page</u>, in the top-right of the screen, a blue button "Add obstacles" appears. Clicking on this button opens the data intake form.

Δ	aaro	dated ob	stacles re	ported					- T	-	Add ob	etac
1	yyıe	galed ob	stacies re	porteu					L			Jalaci
	Show fil	ters										
1	items fo	und										
١	Year 🖨	Origin country ≎	Obstacle in \$	Problem type \$	Topic 💠	Category \$	Sub- category ≑	Occurence \$	Last update date 🗸	A	CTIO	1S
2	2021	Bulgaria Hungary	Belgium	difference in rules (2)	Employment	Terms of employment	Salary and remuneration	2	2023-08-11 16:19:29	ø	¢	ŵ

Although it is beneficial to provide as much information as possible, users can submit reports as long as the compulsory data fields indicated by a red asterisk (*) are completed.



Commission Single Digital Gateway



dd obstacle		
i Add obstacles You can define the details for a specifi	c obstacle and then add it to SDG. Once you click on save, a record is inserted.	
Year *	\$	
COMPANY INFORMATION		
Company size	✿ Type of business *	
Company age	Activity *	
CASE DATA		
Geographical	Topical	
Origin country *	Case topic *	
Obstacle in *	Case category *	
	Case sub-category *	
DETAILS		

For each of the data fields, the user can select from a list of pre-defined options. The options are described in detail in the data model (<u>Annex III</u>).

Company age	\$	Activity *		4
CASE DATA				
Geographical	Topical			
Origin country *		Case topic *		\$
Obstacle in *	Case	e category *	Doing business Employment Capital & Investment	
	Case sub	-category *	Taxation Goods Services Justice	

Input is submitted by pressing the blue "Save" button.

Please note that "Obstacle occurrence" shows the count of similar feedback (for the same combination of selected values). You cannot add multiple entries for the same combination of data above.
If you received similar feedback 3 times, input 3 in "Obstacle occurrence". If you already introduced feedback for this issue, you need to increase th number for any new similar feedback.

3.3. Edit, copy and delete existing obstacles

On the right-hand side of each item in the <u>obstacles page</u>, three actions buttons are available: Edit, Copy and Delete.

"Edit" allows the user to make changes to previously created obstacles. This is useful to make changes to some data fields after initial submission, namely those about categorisation, or the number of occurrences of the obstacle in question.

"Copy" allows the user to quickly create a new obstacle that is similar to one already reported, by creating a copy that can then easily be edited with any needed changes. Such reduces the number of manual input in the submission process.

"Delete" completely erases the reported obstacle, and it cannot be restored.

Aggre	gated ob	stacles re	ported							+ Add obstacle
Show fil	Iters									
items fo	und									
Year 韋	Origin country ≎	Obstacle in ¢	Problem type ≎	Topic 🖨	Category 🖨	5 10	.	Occurence 🖨	Last update date 🖵	ACTIONS
2021	Bulgaria Hungary	Belgium	difference in rules (2)	Employment	Terms of employment	20 30 50	nd ation	2	2023-08-11 16:19:29	e 🗘 🖻
				н 4	1 1	10 \	-			

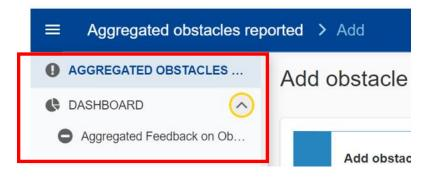
The user can change the number of obstacles shown per page and scroll through the pages using the fields at the bottom of the screen.

Each organisation's user has access to the full details of the obstacles reported by their own organisation, but not to the data provided by other organisations.

4. STATISTICAL DASHBOARD

By pressing the icons on the left-hand menu, users can toggle between the <u>obstacles</u> <u>page</u> and the <u>dashboard page</u>.

Commission Single Digital Gateway						
0	Aggregated obstacles reported	es reported				
¢						
	Year	Origin country				
	Filter by year	Filter by origin country				



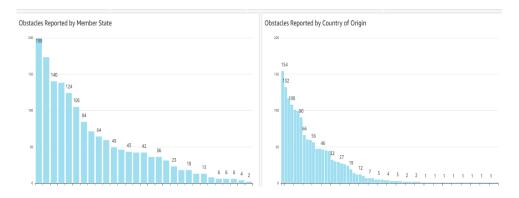
The dashboard gives access to aggregated data reported not only by their own organisation, but also by other business organisations. Nonetheless, users can still filter for different data groupings: own organisation, a selection of other organisations, or all organisations combined.

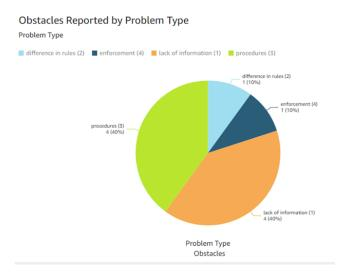
In this page, instead of the list type view of the obstacles page, users have:

 Data aggregated across the structured fields of the data model (<u>Annex III</u>), excluding the free text information in the problem description and the suggested solution;

	Commission Single Digital Gateway								SDG EXT USER		
≡	Home > Aggr	regated Fe	edback on (Obstacles > Aggr	rega	ated-feedback					
0	557						_			V	
0	Year	try of Origin	Member State		External Organisation		Type of Business		Activity		
	Case Topic		Case Categ	Case Category		Case Sub-Category		Legal Instrument		Problem Type	
	Inere was not enough data to perform this calculation			Top Member States by Obstacles	Î	Top Activities by Obstacles Reported:	Top T Repo	Topics by Obstacles rted:		op Problem Types by Obstacles Reported:	

 Information presented in pre-prepared charts and indicators, on the basis of the selection in the filters;



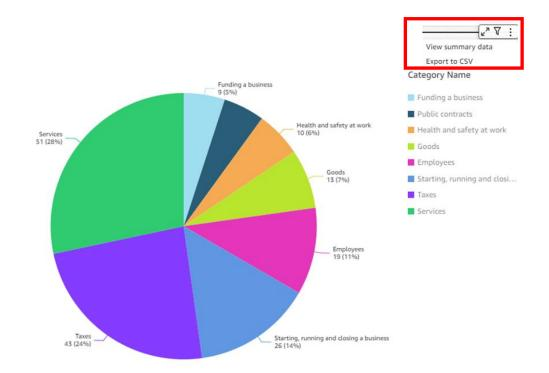


• Possibility to export the data. Can be particularly useful for further processing the data table at the bottom of the page.

Originating Country	Member State	Company Age	Company Size	Type of Business	Activity	Topic	
Belgium	France	> 1 to 3 years	< 10 employees	Services	Wholesale and retail trade	Services	Professional services
Finland	Luxembourg	> 10 years	10 to 49 employees	Services	Wholesale and retail trade	Taxation	VAT
France	Germany	> 10 years	< 10 employees	Production	Machinery and equipment	Taxation	VAT
France	Netherlands	up to 1 year	< 10 employees	Services	IT and information services	Taxation	VAT
Germany	Austria	> 3 to 5 years	250 employees and more	Services	IT and information services	Doing business	Finance
Germany	Germany	> 5 to 10 years	< 10 employees	Services	Wholesale and retail trade	Taxation	VAT
Greece	Greece	up to 1 year	< 10 employees	Services	Travel and tourism	Capital & Investment	Specific rules on cross-border of
Malta	Germany	> 5 to 10 years	< 10 employees	Services	Travel and tourism	Taxation	VAT
Romania	Spain	up to 1 year	< 10 employees	Services	IT and information services	Goods	Product requirements
Spain	Spain	> 5 to 10 years	< 10 employees	Services	Travel and tourism	Capital & Investment	Specific rules on cross-border c

4.1. Export data, maximise view, change filters directly in chart and view summary data

The data can be exported by clicking on the menu in the top right corner of each chart or table ("Export to [CSV/Excel]" option). The menu also allows to increase the size of the infographic itself ("Maximize" option), change the data filters ("Applied filters" option) and view the underlying data in table format ("View summary data" option).



If in "Maximize" view, pressing the ESC button brings the user back to the dashboard view.

- 5. COMMON ISSUES TROUBLESHOOTING
 - 5.1. Cannot access SDG on my Browser

It is recommended to use the latest version of Microsoft Edge, Google Chrome or Firefox.

Internet Explorer is no longer supported by Microsoft, and is therefore not recommended.

5.2. Have not received my invitation

Check if the email is not in your Spam box and wait if only a short timespan elapsed since requesting invitation. Failing such, ask <u>GROW-SINGLE-DIGITAL-GATEWAY@ec.europa.eu</u> if they sent the invitation.

5.3. No access right error

Usually resulting from either trying to access the SDG directly, without having clicked first on the link from the invitation and subsequently registering to SDG. Necessary to click invitation link and register.

Alternatively, could be due from trying to access a direct link to the SDG, without having received the invitation first. Necessary to contact <u>GROW-SINGLE-DIGITAL-GATEWAY@ec.europa.eu</u>.

5.4. EU login different from email invitation error

The email address for the EU login used to register in the SDG must be the same email address that was used to receive the invitation.

5.5. Lost EU Login/ECA password

Go to <u>https://webgate.ec.europa.eu/cas/</u> and reset password. EU Login help available at <u>EU Login Help page</u>.

5.6. Cannot access the right user profile due to having two different user profiles in SDG/Single Market Barriers Tracker

Either open a new Incognito/InPrivate so that when opening <u>https://admin.youreurope.europa.eu/home</u> page it is necessary to login, or go to <u>https://webgate.ec.europa.eu/cas/</u>, press the cogwheel and logout before opening <u>https://admin.youreurope.europa.eu/home</u>.

EU Login One account, many EU services		English (en)
		⇒
	Successful login	
		(European Commission)
	You are now logged in to EU Login.	Change password
	To stop the automatic single sign-on, click <u>Logout</u> or close all browser windows.	My Account Logout

6. CONTACT

In case of any questions or doubts do not hesitate to contact <u>GROW-DATA@ec.europa.eu</u>.

Annex I Partner organisations

Organisation A with partner organisations B, C and D can register in different ways, and the choice may have some limitations on how data can be accessed.

- Option 1: Organisation A registers as organisation A and provides also the contact details for users in A, B, C and D.
 - All organisations are identified as organisation A, which is the only one registered in the system;
 - In the <u>obstacles page</u>, all users can handle/access all the obstacles reported by all of them;
 - In the <u>dashboard page</u> it will not be possible to filter out data between A, B, C and D.
- Option 2: A, B, C and D each register as an organisation, each with their own contact details
 - In the <u>obstacles page</u>, users can only handle/access the obstacles reported for their own organisation;
 - In the <u>dashboard page</u> users can filter out the data between A, B, C and D or see a combined view for the group.

Annex II

Form for onboarding



Annex III

Data model

